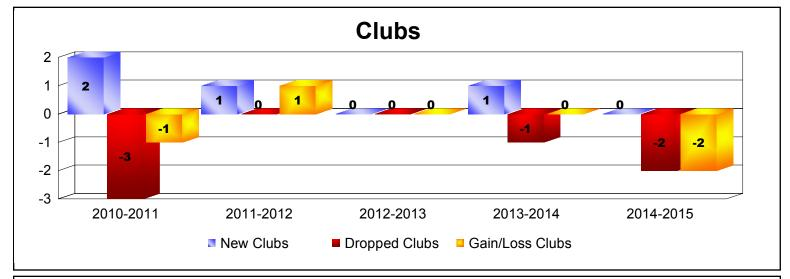
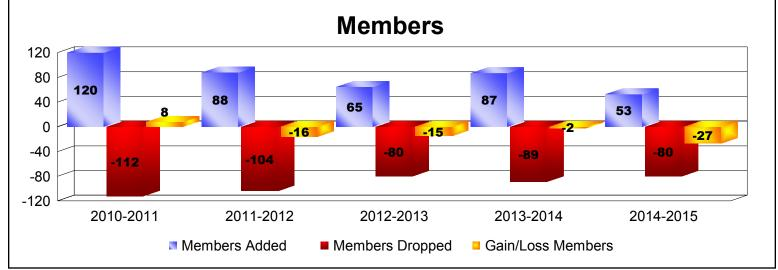
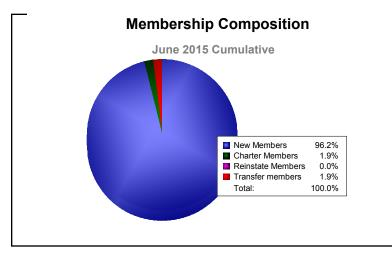
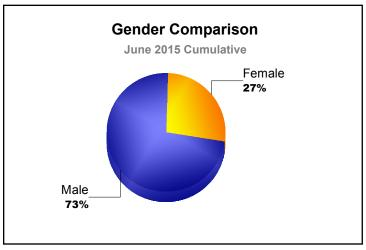
District 120 As of June 2015 Cumulative

Year	New Clubs	Dropped Clubs	Gain/ Loss Clubs	New Members	Charter Members	Reinstate Members	Transfer Members	Total Member Added	Total Members Dropped	Gain/ Loss Members
2010-2011	2	-3	-1	65	52	1	2	120	-112	8
2011-2012	1	0	1	64	24	0	0	88	-104	-16
2012-2013	0	0	0	60	2	0	3	65	-80	-15
2013-2014	1	-1	0	62	24	1	0	87	-89	-2
2014-2015	0	-2	-2	51	1	0	1	53	-80	-27
Average	1	-1	0	60	21	0	1	83	-93	-10









MBR0065 Page 1 of 1 7/23/2015 9:09:12AM